

## **Nominal Diameter**

1,2

# **Measuring-System**

System 100

Diagnostics



#### Technical Description The design of the Tema

System 100 allows the check of static and dynamic pressures as well as vacuum. With the integrated self-venting device (as standard), it is easy to evacuate any inclusions. This guarantees an accurate display of the measured value, especially with dynamic pressures. The measuring plugs are available with various connection options. They have very small dimensions and can be fitted very easily to the equipment. Thanks to the design and choice of materials, the plugs are maintenance-free. The measuring device with the pressure gauge is fitted with a Tema quick connect coupling. This guarantees coupling to the

measuring plugs in a matter of seconds. With the shut-off device in the plug and in the body of the coupling, the Tema System 100 allows a dry break, during coupling as well as during uncoupling. For measuring at a distance, a flexible extension cable is available; this can be coupled between the measuring plug and the measuring system. Thanks to its wide range of connections, the Tema System 100 is a versatile and flexible measuring system.

Maximum Working Pressure Measuring plug 120: 400 bar Other parts: 600 bar

## **Complete Hydraulic Set**

## System 100

	Description	Part Number
The Tema System 100 Complete Set is delivered in	Complete set not including pressure gauge	101
<ul> <li>1 piece measuring handle 101-2 and pressure gauge of your choice*</li> <li>1 piece measuring plug 120</li> <li>1 piece measuring cable 130, length 2,5 m, complete</li> <li>1 piece adapter 135, G 1/4" i. x G 1/8" o.</li> <li>1 piece adapter 136, G 1/8" i. x G 1/4" o.</li> </ul>	Complete set with 1 pressure gauge -1 to +1,5 bar	104
	Complete set with 1 pressure gauge 0 to +25 bar	112
	Complete set with 1 pressure gauge 0 to +60 bar	114-QC
	Complete set with 1 pressure gauge 0 to +250 bar	107-QC
	Complete set with 1 pressure gauge 0 to +400 bar	108
In the measuring case there is additional room for two further pressure gauges as well as an adapter 139. If two pressure gauges are required, the part number is, for example, 107-08 (Complete Set with one pressure gauge 0-250 bar and one pressure gauge 0-400 bar).	Complete set with 1 pressure gauge 0 to +600 bar	109-QC
* If measuring handle 101-21A is required instead of 101-2, this must be added to the order.		



# System 100 **Measuring Plugs**

A Type of seal

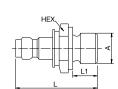
B Type of seal

## **Technical Description**

Thanks to their advanced design, the measuring plugs are reliable components in our measuring device. Made of hardened steel. The measuring plugs are maintenance free and are designed for temperatures from -40°C up to +110°C. The integrated valve seals up to a 90% vacuum. All mechanical parts in the measuring plug are made of corrosion resistant materials. Two different type of sealing (see picture on the right side). Available with two different types of covering cap.

- Fully sealed
- Maintenance-free
- Metal-to-metal seal

# **Measuring Plugs**



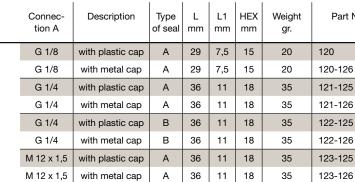
Maximum Working Measuring plug 120: Other parts: 600 bar		C	.1				
	Connec- tion A	Description	Type of seal	L mm	L1 mm	HEX mm	
	G 1/8	with plastic cap	A	29	7,5	15	
	G 1/8	with metal cap	А	29	7,5	15	
	G 1/4	with plastic cap	Δ	36	11	18	

with plastic cap

with metal cap

with plastic cap

with metal cap



А

А

А

А

36

36

29

29 7,5 15

11

11

7,5 15

20

20

40

40

40

40

# **Measuring Plug Accessories**

# System 100

124-125

124-126

128-125

128-126

		Description	Part Number
	126K	Plastic cap made of soft PVC	125-QC
		Metal cap with O-ring seal. Quick-lock type coupling on plug.	126K
125-QC	Extra safety. Up to 750 bar.		
	Quick connect coupling for measuring plug with integrated	150	
	shut-off valve. Seal made of FKM. G 1/8 male thread.		
	140	Adapter coupling female thread G 1/4"	150-137
150-137	Car		

M 14 x 1,5

M 14 x 1,5

M 10 x 1

M 10 x 1

A Please consider our security advices on the pages 12/13

System 100

System 100

Part Number

# **Pressure Gauge/Measuring Handle/Self-Venting Block**



System 100

System 100



#### Pressure Gauge

- Filled with glycerine suitable for temperatures to -40°C
- Special seal quick change • Measuring accuracy ± 1,6%
- Diameter 63 mm Pressure gauge connection
- G 1/4", male thread
- Scale with double graduation (MPa + bar)

### Measuring Handle

Measuring handle 101-2 is used for low pressures up to max. 60 bar.

- System 100 time-saving quick connect couplings
- Shut-off valve in coupling body and plug - dry break

Measuring handle 101-21A can be coupled even under full working pressure.

## Self-Venting Block

In order to obtain exact measured values (particularly with dynamic pressure measurements), it is essential that there should be no air bubbles trapped between the measuring plug and the pressure gauge. This can be checked simply and effectively with the Tema 100 Measuring System, since the air bubbles can easily be removed. It is possible to vent the system at maximum working pressure by using the venting screw.

System 100

System 100

hymatik

# **Pressure Gauge**

	Description	Part Number
Dimension Pressure gauge + measuring handle:	-1 to +1,5 bar	MAN 04
81 72	0 to +6 bar	MAN 15
Ø 68 Ø 68	0 to +25 bar	MAN 12
	0 to +60 bar	MAN 14
	0 to +250 bar	MAN 07
	0 to +400 bar	MAN 08
	0 to +600 bar	MAN 09
	Rubber guard for pressure gauge	100-40
+ Measuring handle 101-2		
+ Measuring handle 101-21A		

# Measuring Handle/Self-Venting Block

#### Part Number Description 101-2 Measuring Measuring handle handle can be Measuring handle can be coupled under pressure 101-21A Measuring Π coupled under handle B pressure Self-venting block 101-3-QC Alternative position for the venting screw ISO-G 1/8 ISO-G 1/4

Ø 68 MIL л + Measuring han

# hymatik

# System 100 Diagnostics

# System 100 **High-Pressure Hoses**

## **Technical Description**

Tema high-pressure hose produced for measurements and mini-hydraulic systems. Exact selection of materials and production under strict control contribute to the satisfaction and reliable safety of the product. Max. working pressure 630 bar.

## Material

Inner and outer hose: high-quality POLYAMIDE Pressure carrier: KEVLAR

Caution: If the hoses are to be used for compressed air, this must be mentioned in the order.

## Connections

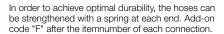
Caution! The hos Please specify h ting fittings. Desi



oses are produced in various lengths hose and/or total length incl. connec- sign subject to alterations.	Description	DN	Part Number
	G 1/8" female thread	2	210-QC
-	G 1/8" male thread	2	220
	Pressure gauge connection G 1/4" female thread	2	240
	M 16 x 2,0 female thread for measuring plug		270
· · · · · · · · · · · · · · · · · · ·			
U			

### Advantages

- · Remains flexible, even under full working pressure, thanks to its small external dimensions and a suitable choice
- of materials. • Resistant to all mineral and most synthetic oils
- Resistant to ageing • No increase in volume (no
- differences in measurements) • Temperature range from
- -40°C up to +100°C



## Ordering example for a complete high-pressure hose



## Pressures

Туре	Work. Pressure	Burst Pressure	Inner Dimens.	Outer Dimens.
200K	630 bar	2000 bar	2,0 mm	4,9 mm

Temperature range from -40°C to +93°C.

# System 100 High-Pressure Hoses

 $\Lambda$  Please consider our security advices on the pages 12/13  $\Lambda$ 



# Measuring Cable

# System 100

	Description	Part Number
Measuring cables in other designs and lengths on request.		
	Measuring cable for coupling the measuring handle 101-2	130
	to measuring plugs.	
	Supplied as standard with measuring plug (120) and	
	coupling (150): 2,5 m.	

# Accessories

# System 100

	Thread	Description	Part Number
140-QC	G 1/4 i. x G 1/8 o.	Adapter (female x male)	135
	G 1/8 i. x G 1/4 o.	Adapter (female x male)	136
	G 1/8 i. x G 1/4 i.	Adapter (female x female)	137
135	M 16	Changeover adapter for measuring plug	139
	G 1/8 i. x G 1/8 i.	Angle 90° (female x female)	140-QC
1 Central Cent		Plastic case (without picture)	101-1
139	M 16 x 2 / G 1/4	Measuring plug	276
276	M 16 x 2 / G 3/8	Measuring plug	277
	A: G 1/4; A1: G 1/8	Double plug with connecting thread for	DNT2-1
		measuring plug	
┍┍┱╠┼┽╢┍┓╶╸			

Diagnostics System 100